Wi-Fi Internet Access Connection Procedure

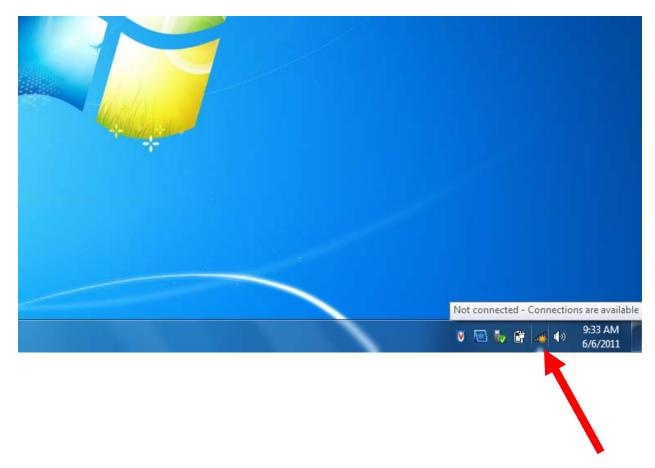
WINDOWS 7

The library has provided wireless network service to connect your personal laptop to the World Wide Web while at your public library. All you need is a laptop, wireless adapter (Wi-Fi) and web browser. (NOTE: Your web browser must have cookies enabled to access the internet.)

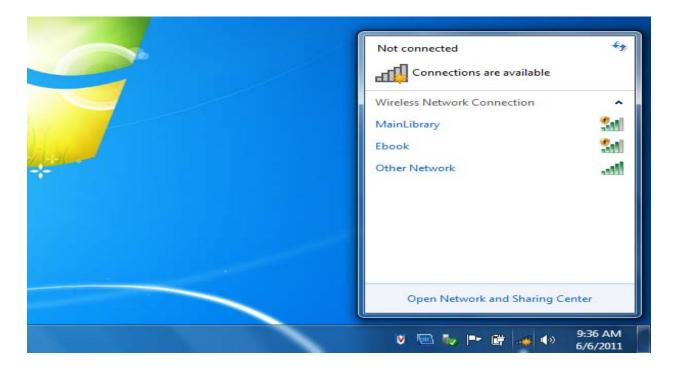
The following section describes in detail how to connect to a wireless network using the **network icon on the taskbar** in Windows 7. This document presumes that you have the appropriate permissions on your laptop to setup a wireless connection. NOTE: Windows 7 has additional security features that may periodically ask you if you want to continue making changes during the wireless setup process.

1. To get started, click on the wireless icon in the taskbar. This icon looks like a group of ascending bars.

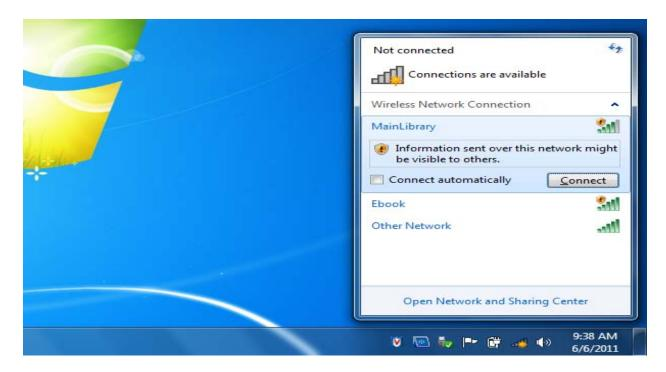




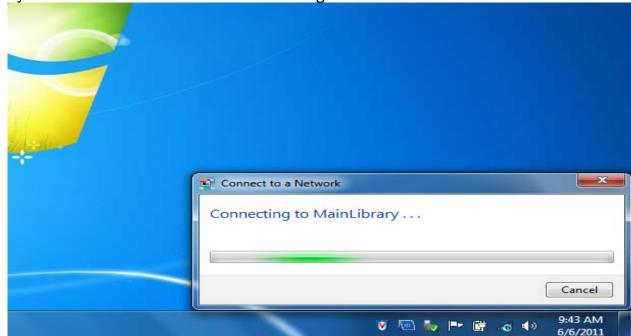
2. Once you've clicked the icon, a list of wireless networks will be displayed. These are all the networks that are within range of your computer. Find the network that displays the **Library's Name** and click on it. (Ex."MainLibrary")



3. Now you have the option of connecting to our network automatically. If you wish to connect to this network automatically the next time you are in the library, check this box. When you're ready press the **Connect** button.



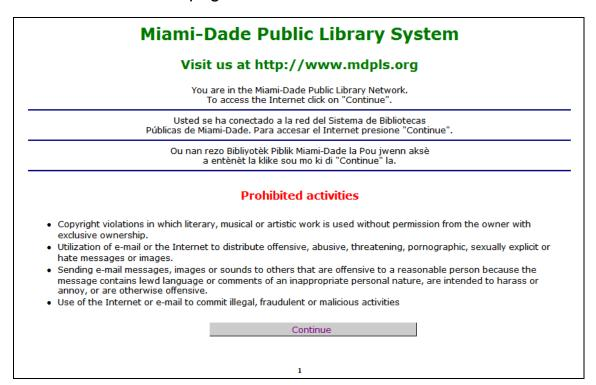
4. Next you will see the wireless icon working to connect to the network.



Once the adapter is ready, you will see the wireless bars are now full.



- 5. Now that your connection has been established, open your internet browser.
- 6. You will be directed to the page shown below:



Click Continue to access the Internet.

Limitations and Disclaimers

- The Library's wireless network is not secure. Information sent from or to your laptop can be captured by anyone else with a wireless device and the appropriate software, within three hundred feet
- Library staff is not able to provide technical assistance and no guarantee can be provided that you will be able to make a wireless connection
- The Library assumes no responsibility for the safety of equipment or for laptop configurations, security, or data files resulting from connection to the Library's network
- Printing is not available from your personal Laptop. If printing is desired you may sign up for one of the Library's PC'S or request a laptop, and print via the Library's print management system

Library Name	(SSID) Wireless Network Name	Library Name	(SSID) Wireless Network Name
Allapattah	> Allapattah	Miami Beach Regional	MiamiBeach
Arcola Lakes	> ArcolaLakes	Miami Lakes	MiamiLakes
Civic Center	CivicCenter	Miami Springs	MiamiSprings
California Club	CaliforniaClub	Model City	ModelCity
Coconut Grove	CoconutGrove	Naranja	Naranja
Concord	> Concord	North Central	NorthCentral
Coral Gables	CoralGables	North Dade Regional	➤ NorthDade
Coral Reef	> CoralReef	North Shore	NorthShore
Country Walk	CountryWalk	Northeast	Northeast
Culmer/Overtown	CulmerOvertown	Opa-Locka	Opa-Locka
Doral	> Doral	Palm Springs North	PalmSprings
Edison	> Edison	Palmetto Bay	PalmettoBay
Fairlawn	> Fairlawn	Pinecrest	Pinecrest
Golden Glades	➤ GoldenGlades	Shenandoah	Shenandoah
Hialeah Gardens	HialeahGardens	South Dade Regional	SouthDade
Hispanic	> Hispanic	South Miami	SouthMiami
Homestead	> Homestead	South Shore	SouthShore
International Mall	➤ IntlMallLibrary	Sunny Isles Beach	Sunnylsles
Kendale Lakes	KendaleLakes	Sunset	SunsetLibrary
Kendall	> Kendall	Tamiami	Tamiami
Key Biscayne	KeyBiscayne	Virrick Park	VirrickPark
Lakes of the Meadows	> LakesoftheMeadows	West Dade Regional	➤ WestDade
Lemon City	➤ LemonCity	West Flagler	➤ WestFlagler
Litter River	> LitterRiver	West Kendall Regional	> WestKendall
Main Library	➤ MainLibrary	_	